## Government College of Engineering, Salem- 11

(An Autonomous Institution affiliated to Anna University, Chennai)



### SELF-STUDY REPORT



#### **CRITERION 3**

3.4.6 Bibliometrics of the publications during the last five years based on Scopus/ Web of Science – h-index of the Institution

(Submitted to National Assessment and Accreditation Council)

#### **Self Declaration**

This is to certify that the supporting documents for this metric exceed the 5MB upload limit. Therefore, links to sample documents and some samples are provided in the following pages. Any/all Supporting documents will be provided, if required. All links, documents and images are verified and authenticated.

IQAC - Chairperson

Internal Quality Assurance Cell Govt. College of Engineering Salem - 636 011. 3.4.6 Bibliometrics of the publications during the last five years (2018-2019 to 2022-2023) based on Scopus/ Web of Science-hindex of the Institution.

Supporting Document		
GCE Irins website	https://gcesalem.irins.org/	

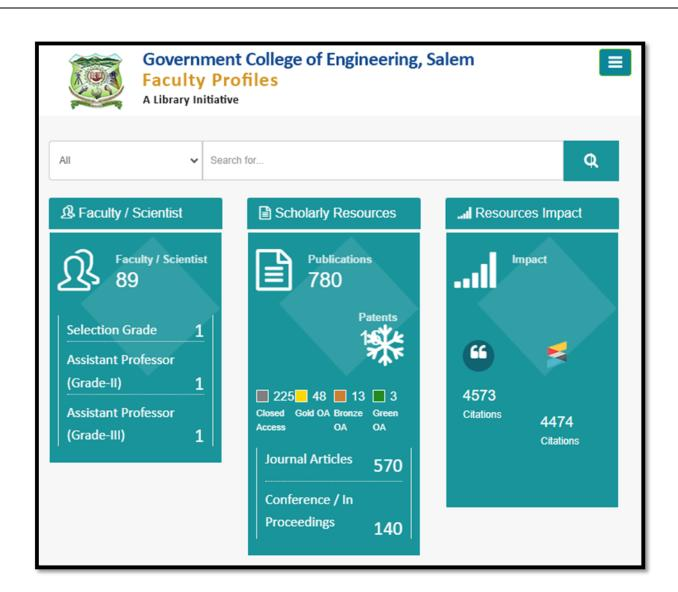


Figure 1 IRINS portal showing Institutions Publications



# 3.4.6 Bibliometrics of the publications during the last five years (2018-2019 to 2022-2023) based on Scopus/ Web of Science-h-index of the Institution.

Bibliometrics of the publications during the last five years based on Scopus/Web of Science - h-index of the Institution.

h - Index Scopus+ h - index (Web of Science) during the last five years

2

Scopus - h-index of the Institution	24
Web of Science - h-index of the Institution	38

Bibliometrics of the publications during the last five years based on Scopus/ Web of Science - h-index of the Institution	31
---	----

PRINCIPAL GOVT. COLLEGE OF ENGG. SALEM-635 011

#### h- Index in Web of Science

# Government college Engineering (Affiliation) Web of Science Citation Report

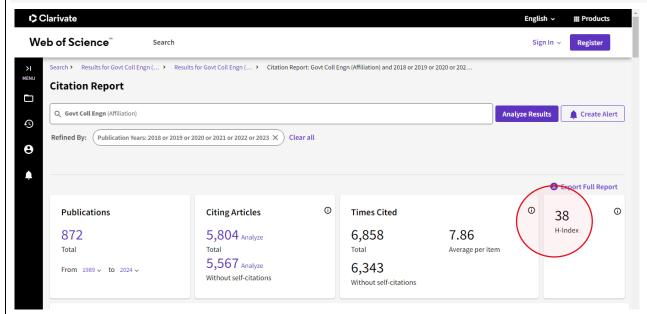


Figure 2 Times Cited and Publications Over Time

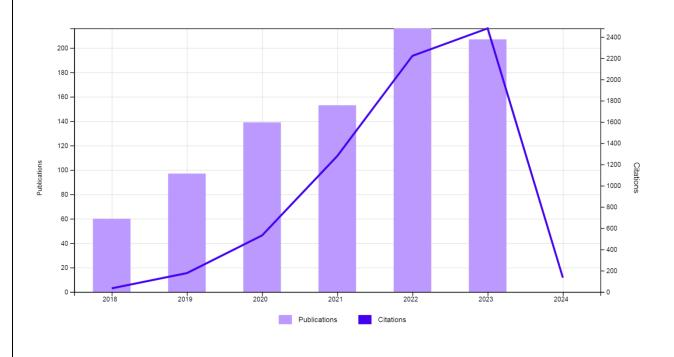


Figure 3 Publications



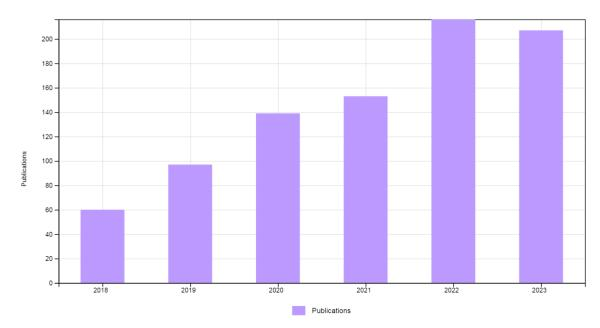


Figure 4 Publications

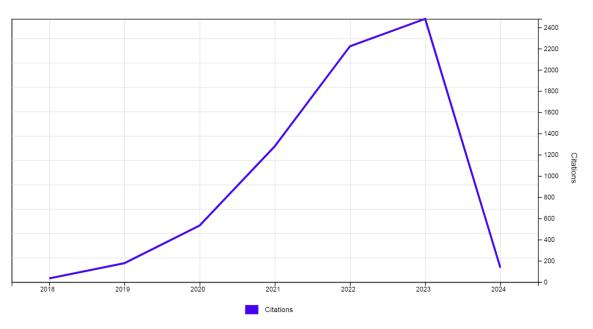


Figure 5 Citations

PRINCIPAL
GOVT. COLLEGE OF ENGG.
SALEM-636 011

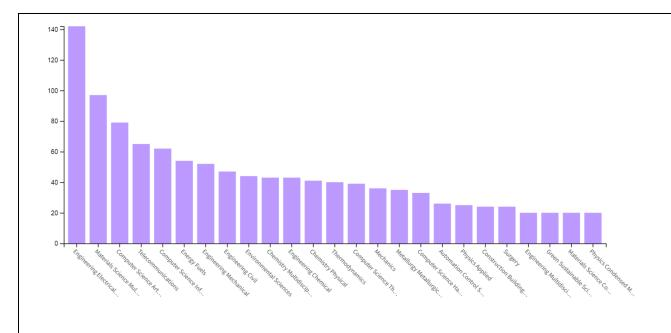


Figure 6 Visualization: Bar Chart



Figure 7 Visualization: Tree Map Chart

